

WASHING AND STEAM STERILISING OF BOTTLES IN SMALL FOOD PROCESSING PLANTS

It is essential that all glass containers used for foods are clean and in good condition. Many small food processors face additional problems as they often rely, at least in part, on recycled bottles or jars. The following suggest some possible solutions to overcome bottle treatment problems.

All glass, whether new or recycled, must be treated as dirty and considered unsuitable for packaging unless cleaned. Recycled containers must be treated with great suspicion as they could have been used for storing unpleasant materials. It is recommended that all recycled containers are rigorously inspected and rejected if there is any doubt as to their previous use.

Bottles should be washed, if possible, outside the general production unit as glass splinters from the inevitable breakages should be kept as remote from production as possible.

If labels need to be removed, overnight soaking in plastic tubs full of water will prove useful.

Washing can be carried out in a large concrete sink lined with rubber (e.g. car mats) to reduce breakages. The actual cleaning can be done with nylon bottle brushes and detergent. Rotating brushes with treated steel or bronze bristles are available and are comparatively cheap, see Figure 1.

A very good small machine, Figure 2, incorporates both a rotating brush and pump. By rotating the handle the brush revolves and water is pumped through its head, finally draining away through a tube to the drain.

The total removal of detergent bubbles can be very tiresome, involving repeated filling and emptying. A simple multi-head spray system will solve this problem, see Figure 3.

Once clean, washed glassware should pass as soon as possible to the packing area. It should be kept inverted in boxes to prevent dust and foreign bodies falling in through the necks.

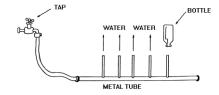


Figure 3: A simple multi-head spray system

Practical Action, The Schumacher Centre, Bourton on Dunsmore, Rugby, Warwickshire, CV23 9QZ, UK T +44 (0)1926 634400 | F +44 (0)1926 634401 | E infoserv@practicalaction.org.uk | W www.practicalaction.org





Figure 1: Rotating brushes with treated steel or bronze bristles

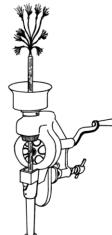


Figure 2: A small machine

Bottle sterilisation

It is well worth considering the steam sterilisation of bottles as a final precaution prior to filling. This is particularly true if a hot filling system is to be used. Glass sometimes contains flaws and the hot filling of a cold container can cause it to shatter. This results in splinters getting in the product and represents a total loss of product.

A simple bottle steamer can easily be made by a tinsmith from copper or brass sheet, see Figure 4. It should be noted that the vertical safety tube is absolutely essential. In use, the washed bottle is inverted over the steam spigot for 15 to 30 seconds until steam emerges from its neck. Obviously, the use of protective gloves and tongs will be

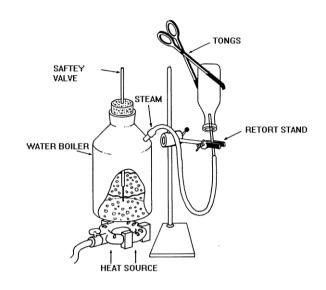




Figure 4: A simple bottle steamer

necessary to handle the hot glassware. It is also strongly recommended that the operator carrying out the steaming should be required to wear safety goggles as occasionally there will be breakages. Additionally, some form of simple screen between the bottle steaming point and the filling point is recommended.

Equipment suppliers

Bottle Washing Equipment

Gardners Corporation 6 Doctors Lane Near Gole Market P. O. Box 299 New Delhi – 110-001 India Tel: +91 (0)11 2334 4287 / 2336 3640 Fax: +91 (0)11 2684 1886

Eastend Engineering Company 173/1/ Gopal Lal Tagore Road Baranagar Calcutta 700 036 India Tel: +91 (0)33 2577 6324 Fax: +91 (0)33 2556 6710/160

Useful websites

Search database of packaging product suppliers <u>http://www.packagingindia.com</u>

Techno Equipments Saraswati Sadan 1st Floor 31 Parekh Street Mumbai – 400 004 India Tel: +91 (0)22 2385 1258

Further Reading

<u>Appropriate Food Packaging</u> by Peter Fellows & Barry Axtell, ILO/TOOL 1993 Packaging UNIFEM 1996 <u>Small-scale Food Processing: A guide to appropriate equipment</u>, Edited by Peter Fellows & Ann Hampton, Practical Action Publishing/CTA 1992 <u>Food safety and hygiene</u> a selection of Practical Action Technical Briefs <u>Packaging</u> a selection of Practical Action Technical Briefs

Practical Action The Schumacher Centre Bourton-on-Dunsmore Rugby, Warwickshire, CV23 9QZ United Kingdom Tel: +44 (0)1926 634400 Fax: +44 (0)1926 634401 E-mail: <u>inforserv@practicalaction.org.uk</u> Website: <u>http://practicalaction.org/practicalanswers/</u>

Practical Action is a development charity with a difference. We know the simplest ideas can have the most profound, life-changing effect on poor people across the world. For over 40 years, we have been working closely with some of the world's poorest people - using simple technology to fight poverty and transform their lives for the better. We currently work in 15 countries in Africa, South Asia and Latin America.